## Eligible to Naturalize Fact Sheet



SAN DIEGO-CHULA VISTA-CARLSBAD, CALIFORNIA

148,150 ELIGIBLE
TO NATURALIZE

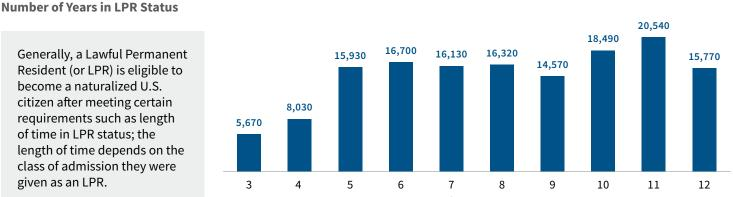
Data Source: Office of Immigration Statistics

This fact sheet provides information on select characteristics of people with Lawful Permanent Residence (LPR) status, also known as Green Card holders. Generally, an LPR is eligible to become a naturalized U.S. citizen after meeting certain requirements. Providing more information on the eligible to naturalize population is in keeping with the Executive Order on Restoring Faith in Our Legal Immigration Systems and Strengthening Integration and Inclusion Efforts for New Americans (E.O. 14012).

Throughout our history, the United States has welcomed immigrants from all over the world who have helped shape and define our country. Granting citizenship to eligible lawful permanent residents is vital to our nation's security, economic prosperity, and a future built on the principles of the U.S. Constitution. Some of the benefits to becoming a U.S. citizen include the right to vote, traveling with a U.S. passport, bringing family members to the U.S., applying for federal jobs, and becoming an elected official.

**Top Countries of Birth** 

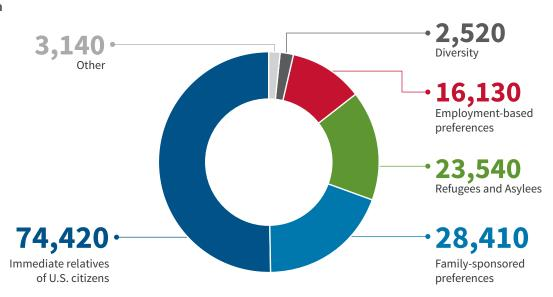




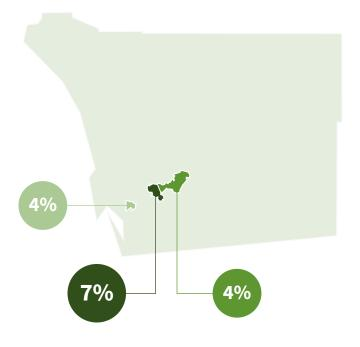
Number of Years in LPR Status

## LPRs by Category of Admission

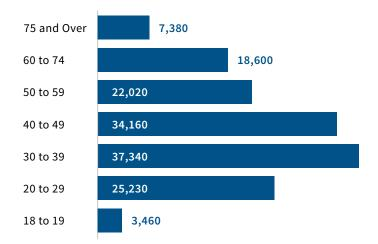
After meeting certain eligibility requirements, a person can gain LPR status through employment, family relationships, the diversity visa program, or as a refugee or asylee, among other ways.



## **Concentration of Eligible to Naturalize in the Region**



Eligible to Naturalize by Age



15%	of the eligible to naturalize population resides in <b>three</b> zip codes.								
92020: 10,070	92021: 6,610	92105: 6,289							
92154: 5,980 92126: 5,750 91911: 5,460 92173: 4,440 91950: 4,270 91910: 4,260 92122: 3,620 92114: 3,610 92115: 3,590 92130: 3,580 92019: 3,320 92129: 3,000 92113: 2,750 92127: 2,600 91913: 2,510	92111:2,39092037:1,4'92101:2,24092028:1,3'91977:2,21092064:1,3'92027:2,10092109:1,3'92139:2,06092108:1,3'92102:1,91092103:1,2'92104:1,74092056:1,2'92057:1,67092078:1,2'92117:1,64092123:1,1'92055:1,62092116:1,1'92069:1,56091942:1,1'91915:1,51091932:1,1'92131:1,50092054:1,0'92083:1,48092024:1,0'	90     91945:     820       10     91914:     820       10     92071:     770       00     92120:     740       70     92110:     740       20     92081:     720       20     92124:     650       60     91902:     620       40     92008:     600       20     92182:     540       40     92040:     530       20     92011:     520							
92128: 2,500	92084: 1,470 91941: 890								

Note: All other zip codes: <500

Eligible to Naturalize by Gender

58%	Ť	Ť	Ť	Ť	Ť	Ť	Ť	Ť	Ť	Å
of persons eligible were	Ť	Ť	Ť	Ť	Ť	Ť	Ť	Ť	Ť	Å
Female	Ť	Ť	Ť	Ť	Ť	Ť	Ť	Ť	Ť	İ
42% of persons	Ť	Ť	ſ	ſ	Ť	Ť	Ť	ſ	ſ	İ
eligible were <b>Male</b>	Ť	Ť	ſ	Ť	Ť	Ť	Ť	ſ	ſ	İ